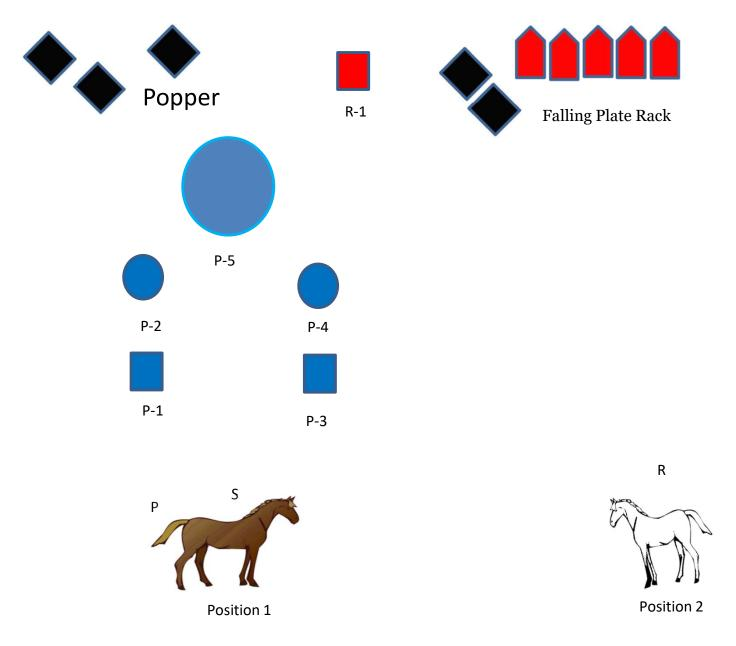


<u>The adventures of a Gambler named Charlie Mike</u> <u>10 Revolver, 10 Rifle, 4+ Shotgun</u>

Staging: Two revolvers loaded with 5 rds. each, holstered. Rifle loaded 10 rds. staged at position 2, Shotgun staged at position 1,

Starting Position: At the ready at position 2 When ready say <u>"One</u> <u>Tequila, 2 Tequila, 3 Tequila, Floor".</u>

Procedure: At buzzer, With rifle, alternate between plate rack and R1 for 10 rounds. Make rifle safe, move to position 1 with pistols engage small circle and small square once each, then 3 rounds on P-5, repeat instructions with remaining circle and square. Example P1,P2, P5,P5,P5-P3,P4,P5,P5,P5. Knockdown 4 shotgun targets, then you can make up any plates remaining up from rifle rack, by shooting toward popper target





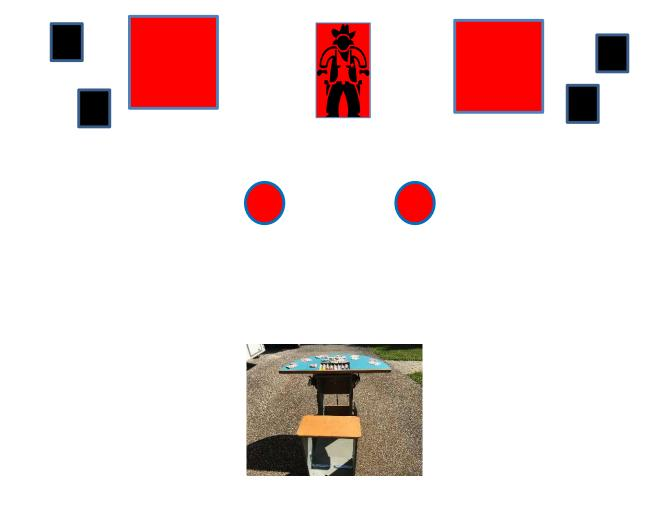
Stage # 2

Charley learns how NOT to play Poker 10 Revolver, 10 Rifle, 4+ Shotgun

Staging: Pistols loaded 5 rds. each holstered. **Rifle** loaded 10 rds. at position 1. **Shotgun** open and empty at position 1.

Starting Position: Standing behind table. When ready shooter says *"Your changing the rules again"*

<u>**ATB</u>**: With shotgun, engage four shotgun targets any order, make shotgun safe, with rifle engage circle 1 time each, squares 2 times each and Cowboy 4 times any order, make safe Repeat instructions with Pistols</u>



Position 1

Stage #3



<u>I hate this Flipping game</u>

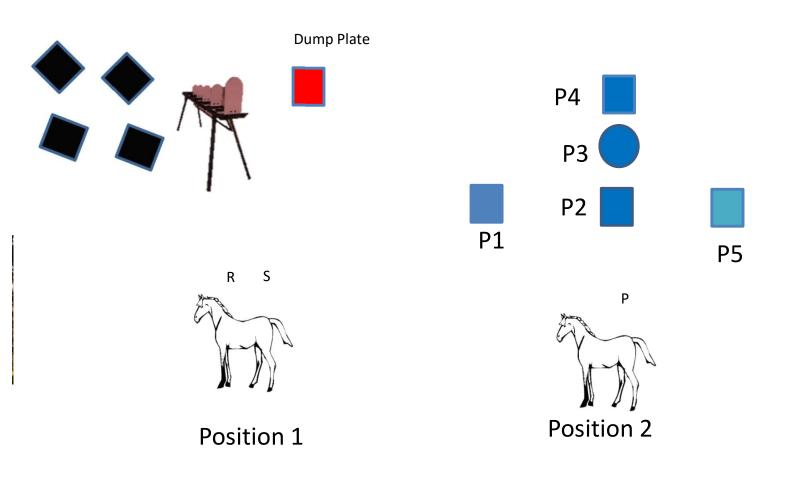
10 Revolver, 10 Rifle 4+ shotgun

"Staging: Revolvers holstered with 5 rds. each, Rifle loaded with 10 rds. at position 1, Shotgun staged at position 1.

<u>Starting Position</u>: either position, At the ready When ready say

"I Hate this Flipping game"

Procedure: Start with any firearm, rifle cannot be last. At the buzzer: with pistols engage P1,P2,P2,P3,P3,P3,P4,P4,P4,P5. At position 1 with rifle, engage the Plate rack until down, put remaining rounds on dump plate. At position 1 engage 4 shotgun targets any order.



Stage # 4



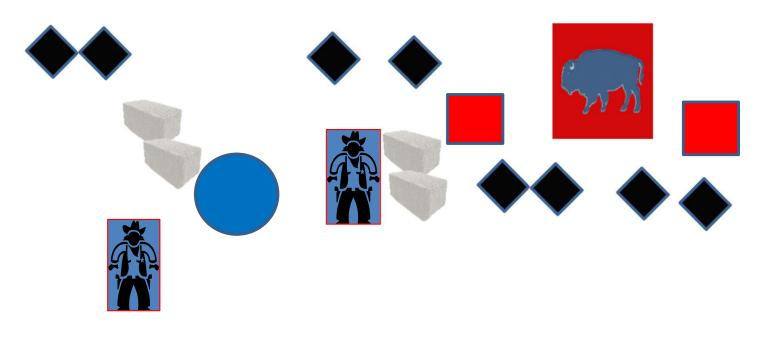
Charlie thinks he is getting cheated at cards and tries to eliminate his closest compadre, but he only manages to shoot himself in the foot


10 Revolver, 10 Rifle, 8+ shotgun

Staging: *R*evolvers loaded with 5 rds. Each holstered, rifle loaded with 10 rounds at position 2 shotgun at position 2

Starting Position: standing at card table hands gripping table. When ready say **<u>"You crawfished the bet!".</u>**

Procedure: At the buzzer, with rifle single tap sweep the targets from either end then a 2-3-2 sweep starting on same side, with shotgun, engage the 8 shotgun targets when you can see them from position 2 to 1. at position 1 repeat the rifle instructions with pistols





R

S



Position 2

Position 1

Stage # 5



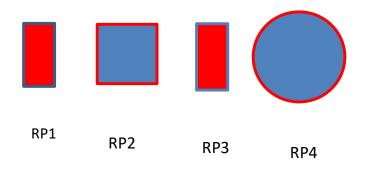
Charlies Compadre comes to visit

<u> 10 <mark>Revolver,</mark> 10 Rifle, 0 Shotgun</u>

Staging: Revolvers loaded with 5 rds. each **staged** on table at position 1. Rifle loaded with 10 rds. at position 1

Starting Position: Shooter starts in hospital bed, hands on side bars. When ready, say, **"I almost killed ya!**"

Procedure: At the buzzer, with rifle in bed, engage RP1-4 in a progressive sweep, 1,2,3,4 repeat instructions with pistols





Position 2

